

EnglishConnect 1



Lesson 4

Hobbies and Interests

Objective: I will learn to talk about likes and dislikes.

Opening Prayer



Love and Teach One Another

20–30 minutes

Read the principle of learning for this lesson aloud. Discuss the questions.

Lesson: 4

Love and Teach One Another

Read the principle of learning for this lesson aloud.

I can learn from the Spirit as I love, teach, and learn with others.

In EnglishConnect, we know that God is the true teacher, and He teaches us through His Spirit. The Spirit brings feelings of joy, peace, and love. The Spirit helps us understand truth and can increase our capacity to learn. One way that we invite the Spirit to be with us is by loving, teaching, and learning together.

Love and Teach One Another

The prophet Alma from the Book of Mormon was responsible for teaching the people. He divided the people into groups and chose a leader for each group. Alma taught them:

"The preacher was no better than the hearer, neither was the teacher any better than the learner; and thus they were all equal" (Alma 1:26).

Love and Teach One Another

In EnglishConnect, we believe that teachers and learners are equally important. We are all teachers and learners. We respect and listen to each other. We teach each other. We love and value each other. We can congratulate others when they succeed and encourage them when they make mistakes. We can also find ways to support each other and plan times to practice with each other during the week. God will bless us with His Spirit as we learn to love and teach each other.

Love and Teach One Another

Discuss the questions.

 What can you do to love and support those who have different English language abilities?

 How can the learning experience in EnglishConnect be different from classes you have had before?

Activity 1: Practice the Patterns

15–20 minutes

Review the vocabulary list with a partner.

Practice pattern 1 with a partner:

- Practice asking questions.
- Practice answering questions.
- Practice a conversation using the patterns.

Repeat for pattern 2.



Activity 1: Practice the Patterns Review the vocabulary list with a partner.

3–5 minutes

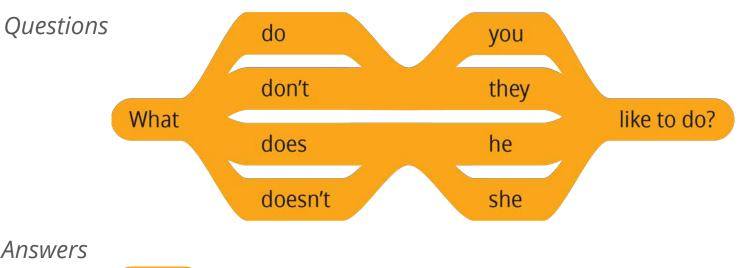
Verbs

ke	paint	sing
ook	play <u>sports</u>	sleep
ance	play the <u>piano</u>	study
arden	read	swim
o to the <u>beach</u>	run	travel
sten to music	shop	watch <u>movies</u>

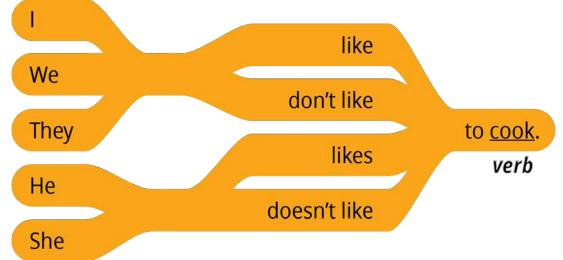
Lesson: 4

Activity 1: Practice Pattern 1

3–5 minutes



Answers



EnglishConnect 1

Q: What do you like to do?

A: I like to (*verb*).

Verbs

cook

dance

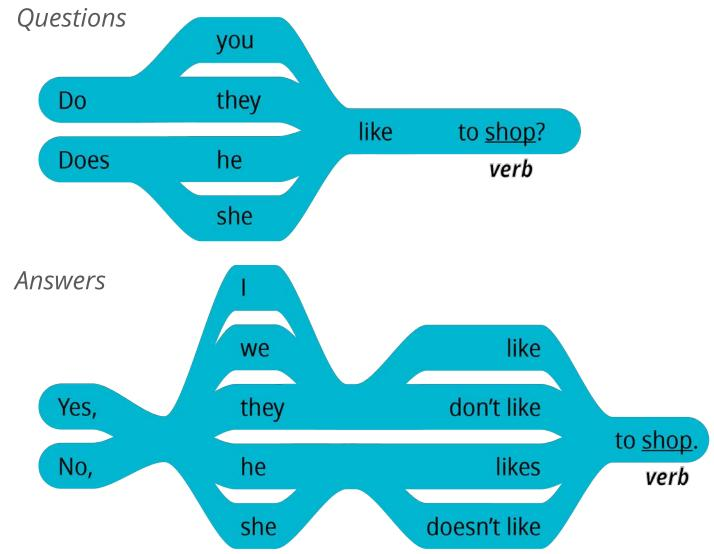
play sports

study

watch movies

Activity 1: Practice Pattern 2

3–5 minutes



EnglishConnect 1

Q: Do you like to (*verb*)?

A: Yes, I like to (\underline{verb}).

Verbs

go to the beach

listen to music

play the piano

sleep

study

Lesson: 4

Activity 2: Create Your Own Sentences

Look at the pictures. Ask and answer questions about each person. Take turns.

Malia

A: What does Malia like to do?

B: She likes to paint.

A: Does <u>Malia</u> like to <u>study</u>?

B: No, she doesn't like to study.



Likes



Doesn't Like

Activity 2: Create Your Own Sentences

Look at the pictures.
Ask and answer
questions about each
person. Take turns.







Raoul





Mei






Pamela





Nadia





Lesson: 4 Slides 2/2



Activity 3: Create Your Own Conversations

Ask and answer questions about what you like and don't like to do. Take turns. Switch partners and practice again.

Example

A: What do you like to do?

B: I like to <u>dance</u>.

A: What don't you like to do?

B: I don't like to <u>read</u>.

A: Do you like to <u>listen to music</u>?

B: Yes, I like to <u>listen to music</u>.

Evaluate

5–10 minutes

Evaluate your progress on the objectives and your efforts to practice English daily.



Evaluate Your Progress

5 minutes

I can:



Say what I don't like to do.

Ask what someone likes to do.

Evaluate

Evaluate Your Efforts

English Connect 1

5 minutes

Evaluate your efforts to:

- ••• Study the principle of learning.
- ••• Memorize vocabulary.
- ••• Practice the patterns.
- ••• Practice daily.

Set a goal: _____

Share your goal with a partner.

Minimal Effort •

Moderate Effort •

Significant Effort •

Act in Faith to Study English Daily

Read the quote aloud with your group.

"The Holy Ghost is the true teacher. No mortal teacher, no matter how skilled or experienced, can replace His role in witnessing of truth, testifying of Christ, and changing hearts. But all teachers can be instruments in helping God's children learn by the Spirit."

(Teaching in the Savior's Way: For All Who Teach in the Home and in the Church [2022], 16)

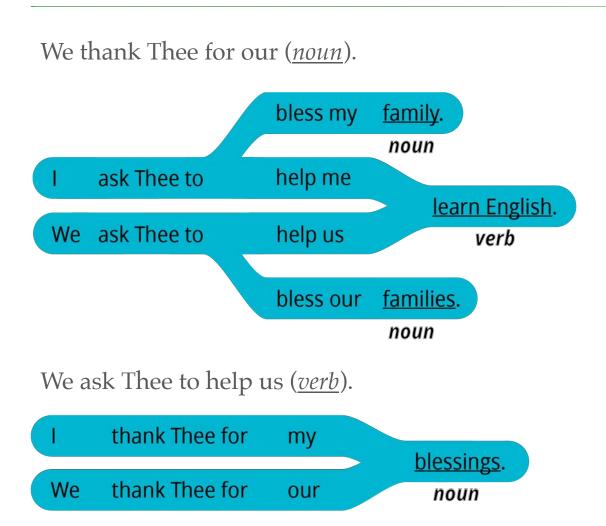


Closing Prayer

Closing Prayer

English Connect 1

You can use the following vocabulary and patterns to start praying in English.



Nouns	Verbs
 blessing 	• learn
• teacher	• speak
• group	• teach
 family / families 	• bless
	 press forward

EnglishConnect 1



- Study the principle of learning.
- Memorize vocabulary.
- Practice the patterns.
- Practice daily.



English Connect

Copyright and Licensing

EnglishConnect is a program provided by The Church of Jesus Christ of Latter-day Saints. All rights to EnglishConnect materials are owned or licensed by Intellectual Reserve, Inc. for use by Church units such as stakes, districts, and missions. Any other use of EnglishConnect materials requires prior written permission. To request permission to use EnglishConnect materials, please complete a request form at Permissions.ChurchofJesusChrist.org.