# EnglishConnect1

# Welcome!

## EnglishConnect 1



### Lesson 9

# **Clothing and Colors**

Objective: I will learn to describe what someone is wearing.

# **Opening Prayer**



## Discuss the Principle of Learning **Counsel with the Lord**

## *20–30 minutes*

Read the principle of learning for this lesson aloud. Discuss the questions.

Lesson: 9

Discuss the Principle of Learning Counsel with the Lord



## Read the principle of learning for this lesson aloud.

*I improve my learning by counseling with God daily about my efforts.* 

Learning is a process that happens over time. God wants to help you learn and grow. He wants to help you learn how to take small steps to accomplish great things. The Book of Mormon tells of a mighty man of faith named Alma. He was a prophet of God and the leader of his country. Alma taught:



"By small and simple things are great things brought to pass. Counsel with the Lord in all thy doings, and He will direct thee for good" (Alma 37:6, 37).

## Discuss the Principle of Learning Counsel with the Lord



God works through small and simple things. Little actions can have big results over time. We pray to Heavenly Father in the name of His Son, Jesus Christ. Through prayer and scripture study, you can counsel with the Lord. He can help you choose small and simple ways to improve. Do you need to improve your listening comprehension? As you counsel with God in prayer, you may decide to spend 10 minutes a day practicing English with a friend. Do you struggle to remember new words? As you counsel with God, you may decide to review words as you ride the bus. Your consistent effort will bring about "great things" as you learn English. Discuss the Principle of Learning Counsel with the Lord



## **Discuss the questions.**

- Does your culture have a saying similar to "small and simple things"?
- How can you counsel with God about your efforts?
- What are the small things you can do daily to learn English?

# **Activity 1: Practice the Patterns**

## 15–20 minutes

Review the vocabulary list with a partner.

Practice pattern 1 with a partner:

- Practice asking questions.
- Practice answering questions.
- Practice a conversation using the patterns.

Repeat for pattern 2.

## **Activity 1: Practice the Patterns Review the vocabulary list with a partner.**

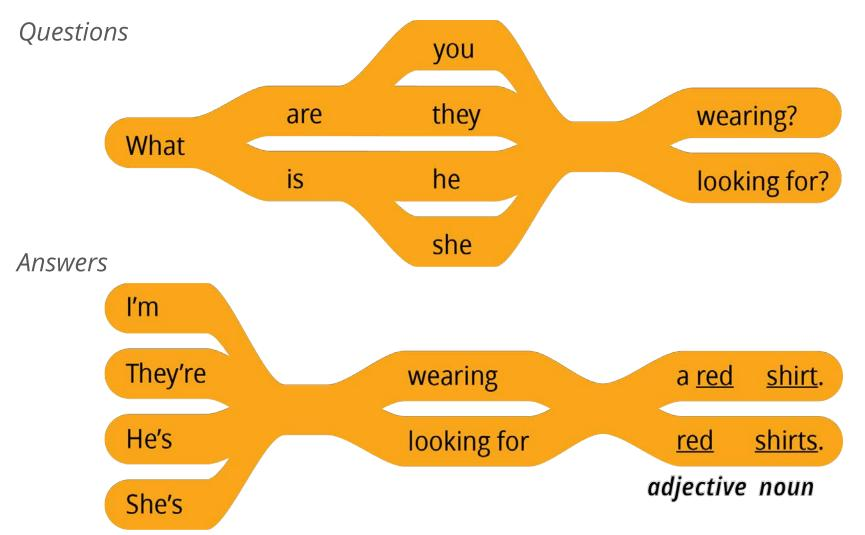


*3–5 minutes* 

		Nouns	Adjectives
ľm	looking for	coat/coats	orange
he's	this/these	dress/dresses	purple
she's	that/those	pants	yellow
they're	clothing	shirt/shirts	
wearing	color/colors	shoe/shoes	
		skirt/skirts	
		sweater/sweaters	

## Activity 1: Practice Pattern 1

*3–5 minutes* 



## EnglishConnect1

Q: What are you wearing?

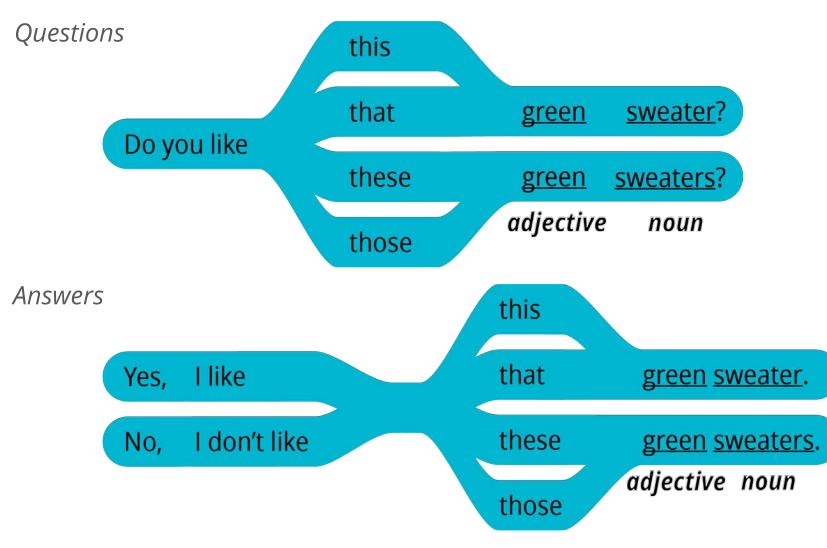
A: I'm wearing a (*adjective*) (*noun*).

Nouns dress/dresses pants shirt/shirts Adjectives orange purple yellow

Lesson: 9

## **Activity 1: Practice Pattern 2**

*3–5 minutes* 



## EnglishConnect1

Q: Do you like this (*adjective*) (*noun*)? A: Yes, I like that (*adjective*) (*noun*). Nouns shoe/shoes skirt/skirts sweater/sweaters **Adjectives** orange purple

yellow

Lesson: 9

### 10–15 minutes

## **Activity 2: Create Your Own Sentences**

### Part 1

Ask and answer questions about your clothing. Take turns. Switch partners and practice again.

### **Example**

A: What are you wearing?

B: I'm wearing <u>blue</u> <u>pants</u>, a <u>white</u> <u>shirt</u>, <u>yellow</u> <u>socks</u>, and <u>red</u> <u>shoes</u>.

## **New Vocabulary**

belt/belts	
sock/socks	
suit/suits	
tie/ties	



### 10–15 minutes

## **Activity 2: Create Your Own Sentences**

### Part 2

Look at the pictures. Ask and answer questions about each person's clothing. Say as much as you can. Take turns. Switch partners and practice again.

## Eliana



A: What is <u>Eliana</u> wearing?

B: She's wearing a <u>gray shirt</u> and <u>black pants</u>.



Nadia

Mateo



Obasi



English Connect 1


# Activity 3: Create Your Own Conversations 15–20 minutes

Role play. Partner A works in a clothing store. Partner B is shopping for clothes and shoes. Ask and answer questions about the items in each picture. Switch roles. Switch partners and practice again.

### 15–20 minutes

## **Activity 3: Create Your Own Conversations**

### English Connect 1



A: What are you looking for?

B: I'm looking for <u>shoes</u>.

A: Do you like these <u>brown</u> <u>shoes</u>?

B: No, I don't like those <u>brown</u> <u>shoes</u>.











## **Evaluate**

## 5–10 minutes

Evaluate your progress on the objectives and your efforts to practice English daily.

**Evaluate** 

## **Evaluate Your Progress**

### 5 minutes

### l can:

 $\textcircled{\ }$   $\textcircled{\ }$   $\textcircled{\ }$   $\textcircled{\ }$  Talk about clothing and colors.

 $\odot \odot \odot$  Say what I and others are wearing.



**Evaluate** 

## **Evaluate Your Efforts**

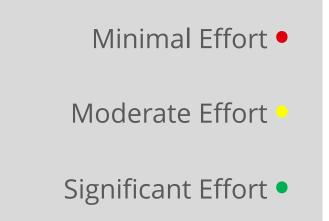
### 5 minutes

## **Evaluate your efforts to:**

- ••• Study the principle of learning.
- ••• Memorize vocabulary.
- ••• Practice the patterns.
- ••• Practice daily.

Set a goal: \_\_\_\_\_\_.

Share your goal with a partner.







## Act in Faith to Study English Daily

### **Read the quote aloud with your group.**

"We can pray to our Heavenly Father and receive guidance and direction, ... and be enabled to accomplish things we simply could not do on our own. ...

Pray ... and then listen! Write the thoughts that come to your mind. Record your feelings and follow through with actions that you are prompted to take."

(Russell M. Nelson, "Revelation for the Church, Revelation for Our Lives," Ensign or Liahona, May 2018, 94–95)



Lesson: 9

## **Unit 2: Conclusion**

Lessons 6–9

# Describing Family and Things

Well done! You have completed unit 2! You can now get to know someone in greater detail by talking to them about their family, clothing, likes, and dislikes.

### **Evaluate Your Progress**

l can:

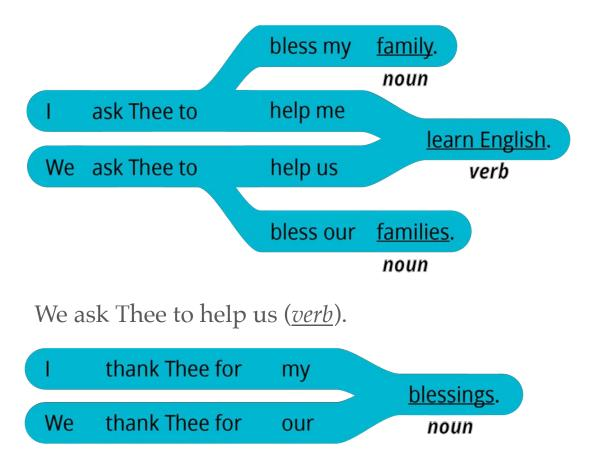
- 🙂 😇 😁 Describe myself and my family.
- e contify common items.
- Talk about clothing and colors.
- 🙂 😌 😌 Express likes and dislikes.

# **Closing Prayer**

### **Closing Prayer**

You can use the following vocabulary and patterns to start praying in English.





#### Nouns Verbs blessing learn teacher speak • lacksquareteach group family / families bless • ۲

press forward

English

Connect 1

## EnglishConnect1



## **Congratulations! Preparing for next Lesson 10** Daily Routines

- Study the principle of learning.
- Memorize vocabulary.
- Practice the patterns.
- Practice daily.

## English Connect LEARN ENGLISH AND FOSTER FAITH

# **Copyright and Licensing**

EnglishConnect is a program provided by The Church of Jesus Christ of Latter-day Saints. All rights to EnglishConnect materials are owned or licensed by Intellectual Reserve, Inc. for use by Church units such as stakes, districts, and missions. Any other use of EnglishConnect materials requires prior written permission. To request permission to use EnglishConnect materials, please complete a request form at Permissions.ChurchofJesusChrist.org.