

#### EnglishConnect 2



#### Lesson 23

## Special Occasions

Objective: I will learn to narrate about past events.

## **Opening Prayer**



## Discuss the Principle of Learning

## Exercise Faith in Jesus Christ

20–30 minutes

Read the principle of learning for this lesson aloud.

Discuss the questions.

#### **Discuss the Principle of Learning**

## **Exercise Faith in Jesus Christ**

#### Read the principle of learning for this lesson aloud.

Jesus Christ can help me do all things as I exercise faith in Him.

In the Bible, we learn about a woman who had been sick for many years. She spent all of her money trying to find a cure. She had gone to many doctors, but her illness got worse. Then the woman heard about Jesus. She saw him in a crowd of people. She believed Jesus had the power to heal her. She believed if she could just touch his clothes, she would be healed. She came behind Jesus and touched His clothing. She felt her body heal. Jesus felt power leave His body. When He asked who had touched His clothes, she was afraid to admit it was her at first, but then she confessed it was her.

# Discuss the Principle of Learning Exercise Faith in Jesus Christ

Jesus said, "Be of good comfort: thy faith hath made thee whole; go in peace" (Luke 8:48).

This woman believed, and she acted in faith. Reaching out to Jesus was a small act, but it brought His power into her life. You don't have to be ashamed or afraid to ask God for help. He wants to help you. When you exercise faith, even in small ways, it can bring Jesus Christ's power into your life.

## Discuss the Principle of Learning

## **Exercise Faith in Jesus Christ**

#### Discuss the questions.

 How has the Lord strengthened you as you have learned English?

 How can you exercise faith in other parts of your life?

## Activity 1: Practice the Patterns

#### 15–20 minutes

Review the vocabulary list with a partner.

Practice pattern 1 with a partner:

- Practice asking questions.
- Practice answering questions.
- Practice a conversation using the patterns.

Repeat for pattern 2.



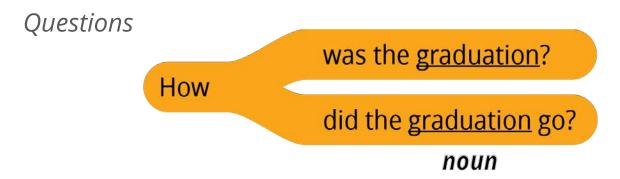
# Activity 1: Practice the Patterns Review the vocabulary list with a partner.

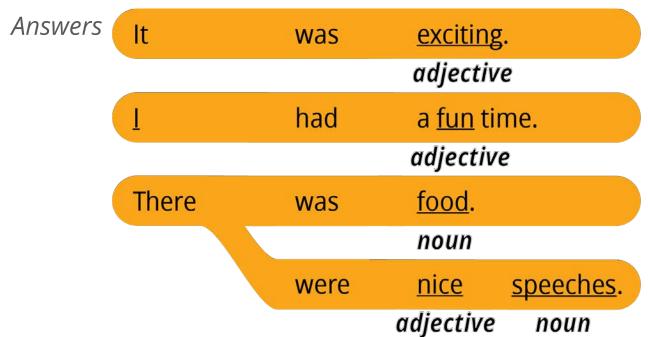
#### 3–5 minutes

	Nouns	Verbs Past	Adjectives
a <u>fun</u> time	<u>awards</u> ceremony	ate <u>food</u>	beautiful
	<u>family</u> reunion	danced	boring
	food	gave gifts	exciting
	graduation	got together with <u>friends</u> listened to <u>speeches</u>	fun
	nice speeches wedding dinner		horrible tiring
		watched <u>fireworks</u>	

#### **Activity 1: Practice Pattern 1**

#### 3–5 minutes





#### EnglishConnect 2

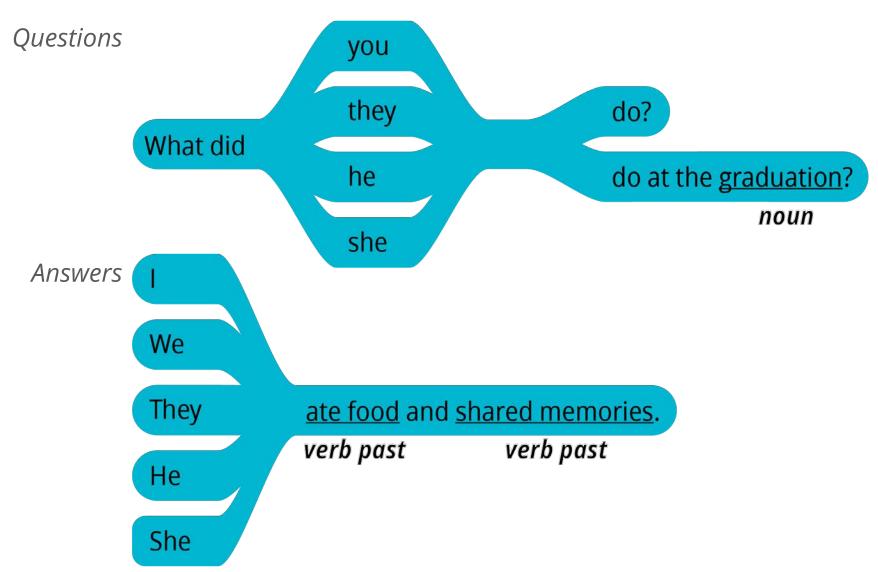
Q: How was the (*noun*)?

A: It was (<u>adjective</u>). I had a (<u>adjective</u>) time. There were (<u>noun</u>).

Nouns	Adjectives
<u>awards</u>	beautiful
ceremony	boring
family reunion	exciting
nice speeches	weird

#### **Activity 1: Practice Pattern 2**

#### 3–5 minutes



#### EnglishConnect 2

Q: What did you do at the (*noun*)?

A: I (*verb past*).

#### **Nouns**

family reunion

food

nice speeches

wedding dinner

#### **Verbs Past**

danced

gave gifts

watched fireworks

## **Activity 2: Create Your Own Sentences**

Look at the pictures. Ask and answer questions about each event. Say as much as you can. Take turns. Switch partners and practice again.

#### **Example: Graduation**



A: How was the graduation?

B: It was boring.

A: What did you do at the graduation?

B: We <u>listened to speeches</u>.

#### wedding



awards ceremony



#### birthday party



retirement party



## **Activity 3: Create Your Own Conversations**

Ask and answer questions about events, celebrations, or special occasions you attended recently. Use vocabulary from this lesson and lesson 22. Say as much as you can. Take turns.

#### **Example**



A: How was the <u>family</u> <u>reunion</u>?

B: It was <u>fun!</u>

A: What did you do at the <u>family reunion</u>?

B: We <u>shared memories</u> with family members.

A: Who was there?

B: My <u>aunts</u>, <u>uncles</u>, <u>and</u> <u>cousins</u> were there.

## **Evaluate**

#### 5–10 minutes

Evaluate your progress on the objectives and your efforts to practice English daily.

## **Evaluate Your Progress**

#### 5 minutes

#### I can:



Talk about past events.

## English Connect 2

#### **Evaluate Your Efforts**

#### 5 minutes

#### **Evaluate your efforts to:**

- ••• Study the principle of learning.
- ••• Memorize vocabulary.
- ••• Practice the patterns.
- ••• Practice daily.

Set a goal: \_\_\_\_\_

Share your goal with a partner.

Minimal Effort •

Moderate Effort •

Significant Effort •

## Act in Faith to Study English Daily

#### Read the quote aloud with your group.

"When the Savior knows you truly want to reach up to Him—when He can feel that the greatest desire of your heart is to draw His power into your life—you will be led by the Holy Ghost to know exactly what you should do [see Doctrine and Covenants 88:63]. When you spiritually stretch beyond anything you have ever done before, then His power will flow into you."

(Russell M. Nelson, "Drawing the Power of Jesus Christ into Our Lives," Ensign or Liahona, May 2017, 42)

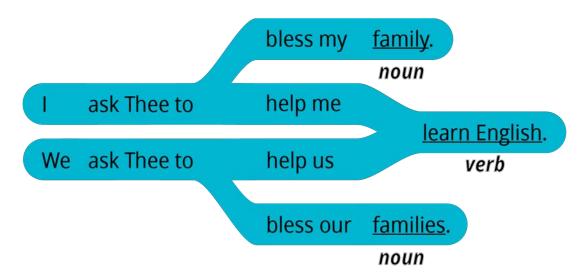


## **Closing Prayer**

## Closing Prayer

## Praying in English

We thank Thee for our  $(\underline{noun})$ .



We ask Thee to help us (*verb*).

1	thank Thee for	my	
	* /- * * * * // * * * * * * * * * * * *		blessings.
We	thank Thee for	our	noun

#### **Nouns**

- blessing
- teacher
- group
- family / families

#### **Verbs**

- learn
- speak
- teach
- bless
- press forward

#### EnglishConnect 2

# Congratulations! Preparing for Lesson 24 Goals and Dreams

- Study the principle of learning.
- Memorize vocabulary.
- Practice the patterns.
- Practice daily.



# English Connect

## Copyright and Licensing

EnglishConnect is a program provided by The Church of Jesus Christ of Latter-day Saints. All rights to EnglishConnect materials are owned or licensed by Intellectual Reserve, Inc. for use by Church units such as stakes, districts, and missions. Any other use of EnglishConnect materials requires prior written permission. To request permission to use EnglishConnect materials, please complete a request form at Permissions.ChurchofJesusChrist.org.